

Training – Status Update

14th Mar to 19th March 2022



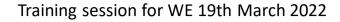








Training Session Update

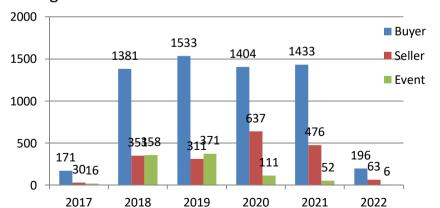


	#TRG				Participant Count			
	Buyer	Seller	#Event	#Total	Buyer	Seller	Event	Total
MoU Total	10	2	1	13	1,123	100	150	1,373
Non- MoU Total	-	-	-	-	-	-	-	-
Grand Total	10	2	1	13	1,123	100	150	1,373

Training sessions conducted in past 4 week

O	•						
	#TRG	#Event	Total Participants				
WE 19 Feb 2022	29	0	4552				
WE 26 Feb 2022	34	2	1775				
WE 05 Mar 2022	24	0	1232				
WE 12 Mar 2022	20	0	872				

Training session Conducted from Nov 2017 to 19 March 2022



Spot Registration*						
10						
-						

#Trg/Event Count	8900
#Prticipant Count	437152

Training/Event plan for next 4 week

Planned Training/Event							
WE 28 March 2022	10						
WE 5 April 2022	4						
WE 11 April 2022	3						
WE 18 April 2022	4						

*As per data provided by business facilitators

State Wise Coverage

MoU States Coverage

ivioo states coverage										
State Names	#TRG		#E	Participant Count						
State Names	Buyer	Seller	#Event	Buyer	Seller	Event	Total			
Kerala	4	0		661	0		661			
Delhi	3	1		100	75		175			
Maharashtra	1	0		297	0		297			
Tamil Nadu	1	1		25	25		50			
Karnataka	1	0		40	0		40			
Haryana			1			150	150			
Himachal Pradesh										
Uttarakhand										
Punjab										
Chandigarh										
Uttar Pradesh										
Bihar										
Odisha										
Jharkhand										
Madhya pradesh										
Chhattisgarh										
Gujarat										
Telangana										
West Bengal										
Andhra Pradesh										
Puducherry										
North East										
Rajasthan										
Jammu & Kashmir										
Goa										
MoU Total	10	2	1	1123	100	150	1373			

Non-MoU States Coverage

State Names	#TRG Buyer	#TRG Seller	#Event Count	Buyer	Seller	Event	Total
Sikkim	0	0	0	0	0	0	0
Non-MoU Total	0	0	0	0	0	0	0

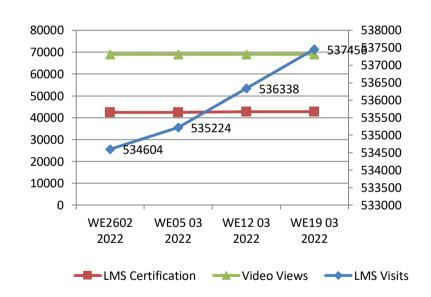
^{*}North East(Assam, Manipur, Arunachal Pradesh, Nagaland, Tripura, Meghalaya)

^{**} No Business Facilitator is deputed in the state. Training/Event is conducted as per request received from state.

LMS Update



LMS Usage Trend - 4 Week Summary



LMS Weekly Status (Current vs. Previous week)

	W	/E190320	22	WE12032022			
	Buyer	Buyer Seller Institute		Buyer	Buyer Seller		
Visits	266962	169055	101439	266322	168599	101417	
Silver Certificates	14465	6875	2727	14425	6866	2727	
Gold Certificates	12125	4544	2038	12091	4541	2038	
Video Views	38053	19658	11330	38053	19658	11330	